

160 mm

120 mm

Artwork information			
Customer	Camber	Market	USA
Dimensions	160 x 120 x 150 mm (Partitions 60 + 120 + 20 mm)		
Printing Colours	Pantone 1805 C Pantone 2736 C Black		
Non Printing Colors	Die cut Unvarnish Area Perforation		
Pharma Code:	754		
Others:	NA		

## Instructions for Use Start Here

On the day before your procedure

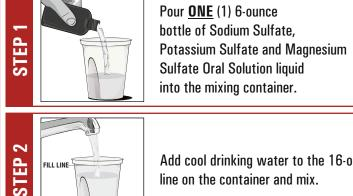
- **DO NOT** eat or drink anything colored red or purple • **DO NOT** drink alcoholic beverages
- Any of the following clear liquids are OK
- Strained fruit juices (without pulp) including apple, orange, white grape, or white cranberry
- Limeade or lemonade
- Coffee or tea (**DO NOT** use any dairy or non-dairy creamer)
- Gelatin desserts without added fruit or topping
- (NO RED OR PURPLE)

## Split-Dose (2-Day) Regimen (Both 6-ounce bottles are required for a complete prep.)

- In the evening before the procedure complete steps 1 through 4 using one (1) 6-ounce bottle before going to
- In the morning on the day of the procedure, repeat steps 1 through 4 using the other 6-ounce bottle NOTE: You must finish drinking the final glass of water at least 2 hours before your procedure or as directed by

Continue





STEP 3

STEP

into the mixing container. Add cool drinking water to the 16-ounce


line on the container and mix.

Drink **ALL** the liquid in the container.

IMPORTANT You **must** drink two (2) more 16-ounce containers of water over the next 1 hour.

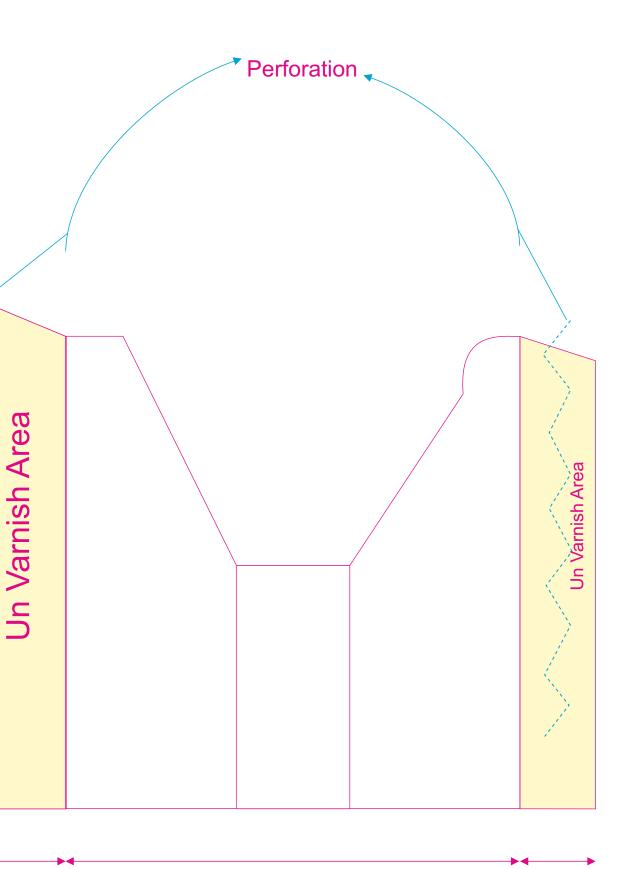
Please read full prescribing information in this kit

60 mm



160 mm

120 mm



120 mm

20 mm